Data Stream Mining & Processing

Proceedings of IEEE Third International Conference on **Data Stream Mining & Processing**



August 21-25, 2020

Lviv, Ukraine











Copyright and Reprint Permission: Abstracting is permitted with credit to the source. Libraries are permitted to photocopy beyond the limit of U.S. copyright law for private use of patrons those articles in this volume that carry a code at the bottom of the first page, provided the per-copy fee indicated in the code is paid through Copyright Clearance Center, 222 Rosewood Drive, Danvers, MA 01923. For reprint or republication permission, email to IEEE Copyrights Manager at pubspermissions@ieee.org. All rights reserved. Copyright ©2020 by IEEE.

Additional copies may be ordered from:

IEEE Conference Operations 445 Hoes Lane, P.O. Box 1331, Piscataway, NJ 08855-1331 USA

DSMP'2020 Organizing Committee E-mail: dsmp.conference@gmail.com

IEEE Catalog Number: CFP20J13-USB

ISBN: 978-1-7281-3213-6

Table of Contents

Topic #1. Hybrid Systems of Computational Intelligence	1
Olena Vynokurova, Dmytro Peleshko, Oleksandr Bondarenko, Vadim Ilyasov, Vladislav Serzhantov, Marta Peleshko. HYBRID MACHINE LEARNING SYSTEM FOR SOLVING FRAUD DETECTION TASKS	1
Eugene Fedorov, Tetyana Utkina, Olga Nechyporenko, Yaroslav Korpan. SPEECH SIGNAL STRUCTURING METHOD FOR BIOMETRIC PERSONALITY IDENTIFICATION	6
Petr Hurtik, Oleksii K. Tyshchenko. KLN: A DEEP NEURAL NETWORK ARCHITECTURE FOR KEYPOINT LOCALIZATION	12
Maksym Lupei, Alexander Mitsa, Igor Povkhan, Vasyl Sharkan. DETERMINING THE ELIGIBILITY OF CANDIDATES FOR A VACANCY USING ARTIFICIAL NEURAL NETWORKS	18
Vojtech Molek, Petr Hurtik. TRAINING NEURAL NETWORK OVER ENCRYPTED DATA	23
Peter Bidyuk, Aleksandr Gozhyj, Irina Kalinina, Victoria Vysotska, Mikhail Vasilev, Romanna Malets.	
FORECASTING NONLINEAR NONSTATIONARY PROCESSES IN MACHINE LEARNING TASK	28
Yevgeniy Bodyanskiy, Anastasiia Deineko, Iryna Pliss, Olha Chala, Anna Nortsova. MATRIX FUZZY-PROBABILISTIC NEURAL NETWORK IN IMAGE RECOGNITION TASK	33
Igor Povkhan, Maksym Lupei. THE ALGORITHMIC CLASSIFICATION TREES	37
Mykola Pikuliak. DEVELOPMENT OF AN ADAPTIVE MODULE OF THE DISTANCE EDUCATION SYSTEM BASED ON A HYBRID NEURO-FUZZY NETWORK	44
Vladyslav Kotsovsky, Anatoliy Batyuk, Maksym Yurchenko. NEW APPROACHES IN THE LEARNING OF COMPLEX-VALUED NEURAL NETWORKS	50
Viktor Morozov, Olga Mezentseva, Maksym Proskurin. TRAINABLE NEURAL NETWORKS MODELLING FOR A FORECASTING OF START-UP PRODUCT DEVELOPMENT	55
Olexander Belej, Liubov Halkiv. USING HYBRID NEURAL NETWORKS TO DETECT DDOS ATTACKS	61
Yevgeniy Bodyanskiy, Tymofii Antonenko. DEEP NEO-FUZZY NEURAL NETWORK AND ITS ACCELERATED LEARNING	67
Igor Aizenberg, Alexander Vasko. CONVOLUTIONAL NEURAL NETWORK WITH MULTI-VALUED NEURONS	72
Igor Aizenberg, Olivia Keohane, Alejandro Lara. MLMVN IN SPECKLE NOISE FILTERING	78
Lyudmyla Kirichenko, Tamara Radivilova, Vitalii Bulakh, Petro Zinchenko, Abed Saif	
Alghawli. TWO APPROACHES TO MACHINE LEARNING CLASSIFICATION OF TIME SERIES BASED ON RECURRENCE PLOTS	84

Selçuk Oğütcü. STUDENT PERFORMANCE SCORE PREDICTION USING ARTIFICIAL NEURAL NETWORK WITH THE SUPPORT OF EXPLORATORY FACTOR ANALYSIS AND CLUSTERING	90
Dmytro Uzlov, Sergiy Popov, Oleksii Vlasov, Yevgeniy Bodyanskiy. ADAPTIVE MATRIX MODEL FOR A CRIME FORECASTING TASK	96
Olena Chornovol, Galyna Kondratenko, Ievgen Sidenko, Yuriy Kondratenko. INTELLIGENT FORECASTING SYSTEM FOR NPP'S ENERGY PRODUCTION	102
Ivan Mudryk, Mykhaylo Petryk. HYBRID ARTIFICIAL INTELLIGENCE SYSTEMS FOR COMPLEX NEURAL NETWORK ANALYSIS OF ABNORMAL NEUROLOGICAL MOVEMENTS WITH MULTIPLE COGNITIVE SIGNAL NODES	108
Alexander Vlasenko, Olena Vynokurova, Nataliia Vlasenko, Dmytro Peleshko, Yuriy Rashkevych A HYBRID EMD - NEURO-FUZZY MODEL FOR FINANCIAL TIME SERIES ANALYSIS	112
	112
Jawad Rasheed, Akhtar Jamil, Hasibe Busra Dogru. TURKISH TEXT DETECTION SYSTEM FROM VIDEOS USING MACHINE LEARNING AND DEEP LEARNING TECHNIQUES	116
Leonid Lyubchyk, Olga Kostiuk. ONLINE REDUCED-ORDER KERNEL REGRESSION FOR DATA PROCESSING IN SENSOR NETWORK	121
Maksym Korobchynskyi, Mykhailo Slonov, Myhailo Rudenko, Oleksandr Maryliv, Valentyn Pylypchuk, Volodymyr Moldovan. IMPROVEMENT OF THE ALGORITHM OF DETERMINATION PARAMETER OF PHOTOGRAPHY IN THE CONDITIONS OF LIGHT SENSITIVITY	125
Topic #2. Machine Vision and Pattern Recognition	129
Olena Vynokurova, Dmytro Peleshko. HYBRID MULTIDIMENSIONAL DEEP CONVOLUTIONAL NEURAL NETWORK FOR MULTIMODAL FUSION	131
Oleksii Gorokhovatskyi, Olena Peredrii, Volodymyr Gorokhovatskyi. INTERPRETABILITY OF NEURAL NETWORK BINARY CLASSIFICATION WITH PART ANALYSIS	136
Roman Melnyk, Yurii Havrylko, Ivan Mykulanynets. FABRIC DEFECTS DETECTION BY COMPARISON OF CLUSTERED SAMPLES	142
Nonna Kulishova, Yevgeniy Bodyanskiy, Volodymyr Timofeyev. THE FAST IMAGE RECOGNITION SYSTEM BASED ON NEURO-FUZZY UNITS AND ITS ONLINE LEARNING FOR DATA STREAM MINING TASKS	147
Vitaliy Boyun. THE PRINCIPLES OF ORGANIZING THE SEARCH FOR AN OBJECT IN AN IMAGE AND THE SELECTION OF INFORMATIVE FEATURES BASED ON THE VISUAL PERCEPTION OF A PERSON	152
Bohdan Bilonoh, Sergii Mashtalir. PARALLEL MULTI-HEAD DOT PRODUCT ATTENTION FOR VIDEO SUMMARIZATION	158

Marek Vajgl, Petr Hurtik. A PIPELINE FOR DETECTING AND CLASSIFYING OBJECTS IN IMAGES	163
Nonna Kulishova, Anton Paramonov, Volodymyr Tkachenko. REAL-TIME AUTOMATIC VIDEO INSPECTION SYSTEM FOR PIECE PRODUCTS MARKING	169
Nataliia Kukharska, Andrii Lagun, Orest Polotai. THE STEGANOGRAPHIC APPROACH TO DATA PROTECTION USING ARNOLD ALGORITHM AND THE PIXEL-VALUE DIFFERENCING METHOD	174
Sergei Yelmanov, Yuriy Romanyshyn. A NEW APPROACH TO IMAGE ENHANCEMENT BY NON LINEAR CONTRAST STRETCHING	178
Sergei Yelmanov, Yuriy Romanyshyn . A QUICK NO-REFERENCE QUANTIFICATION OF THE OVERALL CONTRAST OF AN IMAGE	185
Viacheslav Moskalenko, Alona Moskalenko, Zaretskyi Nikolay, Viktor Lysyuk. DEEP FEATURE EXTRACTOR WITH INFORMATION-EXTREME DECISION RULES FOR VISUAL CLASSIFICATION OF SEWER PIPE DEFECTS AND ITS TRAINING METHOD	191
Karyna Korovai, Oleksandr Marchenko. HANDWRITING STYLES CLUSTERING: FEATURE SELECTION AND FEATURE SPACE ANALYSIS BASED ON ONLINE INPUT	195
Kirill Smelyakov, Anastasia Chupryna, Oleksandr Bohomolov, Igor Ruban. THE NEURAL NETWORK TECHNOLOGIES EFFECTIVENESS FOR FACE DETECTION	201
Roman Melnyk, Ruslan Tusnytskyy, Yurii Havrylko. SURFACE DEFECTS DETECTION BY CLUSTERING AND ROTATING IMAGE ANALYSIS	206
Ruslan Timchenko, Oleksiy Grechnyev, Sergiy Skuratovskyi, Yurii Chyrka, Ievgen Gorovyi. AUGMENTED REALITY IN WEB: RESULTS AND CHALLENGES	211
Anastasiia Skoryk, Yurii Chyrka, Ievgen Gorovyi, Oleksiy Grechnyev, Pavlo Vyplavin. COMPARATIVE ANALYSIS OF CLASSIC COMPUTER VISION METHODS AND DEEP CONVOLUTIONAL NEURAL NETWORKS FOR FLOOR SEGMENTATION	217
Radiy Radutniy, Alina Nechyporenko, Victoriia Alekseeva, Ganna Titova, Dmytro Bibik, Vitaliy V. Gargin.	
AUTOMATED MEASUREMENT OF BONE THICKNESS ON SCT SECTIONS AND OTHER IMAGES	222
Bogdan Ivanyuk-Skulskiy, Galyna Kriukova, Andrii Dmytryshyn. GEOMETRIC PROPERTIES OF ADVERSARIAL IMAGES	227
Jan Hula, David Mojzısek, David Adamczyk, Radek Cech. ACQUIRING CUSTOM OCR SYSTEM WITH MINIMAL MANUAL ANNOTATION	231
Jan Hula. UNSUPERVISED OBJECT-AWARE LEARNING FROM VIDEOS	237
Vladimir Sherstjuk, Maryna Zharikova, Irina Dorovskaja. 3D FIRE FRONT RECONSTRUCTION IN UAV-BASED FOREST-FIRE MONITORING SYSTEM	243
Vladyslav Zinchenko, Galyna Kondratenko, Ievgen Sidenko, Yuriy Kondratenko. COMPUTER VISION IN CONTROL AND OPTIMIZATION OF ROAD TRAFFIC	249

Oleg Yakovchuk, Anastasiia Cherneha, Dmytro Zhelezniakov, Viktor Zaytsev. METHODS FOR LINES AND MATRICES SEGMENTATION IN RNN-BASED ONLINE HANDWRITING MATHEMATICAL EXPRESSION RECOGNITION SYSTEMS	255
Volodymyr Hnatushenko, Viktoriia Hnatushenko. RECOGNITION OF HIGH DIMENSIONAL MULTI-SENSOR REMOTE SENSING DATA OF VARIOUS SPATIAL RESOLUTION	262
Topic #3. Dynamic Data Mining & Data Stream Mining	266
Iryna Perova, Olha Lalymenko, Igor Zavgorodnii, Viktor Reshetnik, Nelia Miroshnychenko. THE DEFINITION OF INFLUENCE DIFFERENT DRUG EXPOSURE TYPES TO MEDICAL INDICATORS OF WHITE RATS	268
Fedir Geche, Anatoliy Batyuk, Oksana Mulesa, Veronika Voloshchuk. THE COMBINED TIME SERIES FORECASTING MODEL	272
Mykola Malyar, Miroslav Kelemen, Andriy Polishchuk, Volodymyr Polishchuk, Marianna Sharkadi.	
MODEL OF EVALUATION AND SELECTION OF START-UP PROJECTS BY INVESTOR GOALS	276
Dmitriy Klyushin, Irina Martynenko. NONPARAMETRIC TEST FOR CHANGE-POINT DETECTION IN DATA STREAM	281
Oleksandr Tymchenko, Bohdana Havrysh, Oleksandr O. Tymchenko, Orest Khamula, Bohdan Kovalskyi, Kateryna Havrysh. PERSON VOICE RECOGNITION METHODS	287
Vadim Shergin, Larysa Chala, Serhii Udovenko, Mariya Pogurskaya. ELASTIC SCALE-FREE NETWORKS MODEL BASED ON THE MEDIATION-DRIVEN ATTACHMENT RULE	291
Yuriy Drohobytskiy, Vitaly Brevus, Yuriy Skorenkyy. SPARK STRUCTURED STREAMING: CUSTOMIZING KAFKA STREAM PROCESSING	296
Nataliia Yehorchenkova, Oleksii Yehorchenkov. MODELING OF DECISION-MAKING PROCESSES IN PROJECT PLANNING BASED ON PREDICTIVE ANALYTIC METHOD	300
Bohdan M. Pavlyshenko. USING BAYESIAN REGRESSION FOR STACKING TIME SERIES PREDICTIVE MODELS	305
Nataliia Kuznietsova, Petro Bidyuk. HETEROSKEDASTICITY MODELS FOR FINANCIAL PROCESSES MODELLING AND FORECASTING	310
Yaroslav Sokolovskyy, Andriy Nechepurenko, Tetiana Samotii, Svitlana Yatsyshyn, Olha Mokrytska, Volodymyr Yarkun. SOFTWARE AND ALGORITHMIC SUPPORT FOR FINITE ELEMENT ANALYSIS OF SPATIAL HEAT-AND-MOISTURE TRANSFER IN ANISOTROPIC CAPILLARY-POROUS MATERIALS	316
Liubov Halkiv, Oleh Karyy, Ihor Kulyniak, Solomiya Ohinok. INNOVATIVE, SCIENTIFIC AND TECHNICAL ACTIVITIES IN UKRAINE: MODERN TRENDS AND FORECASTS	321
Anastasiya Doroshenko. ANALYSIS OF THE DISTRIBUTION OF COVID-19 IN ITALY USING CLUSTERING ALGORITHMS	325

MODELING AND FORECASTING FINANCIAL HETEROSCEDASTIC PROCESSES	329
Ievgen Meniailov, Dmytro Chumachenko, Ksenia Bazilevych. DETERMINATION OF HEART DISEASE BASED ON ANALYSIS OF PATIENT STATISTICS USING THE FUZZY C-MEANS CLUSTERING ALGORITHM	333
Bogdan Glova, Ivan Mudryk. APPLICATION OF DEEP LEARNING IN NEUROMARKETING STUDIES OF THE EFFECTS OF UNCONSCIOUS REACTIONS ON CONSUMER BEHAVIOR	337
Mesbaholdin Salami, Farzad Movahedi Sobhani, Mohammad Sadegh Ghazizadeh. EVALUATING POWER CONSUMPTION MODEL AND LOAD DEFICIT AT DIFFERENT TEMPERATURES USING CLUSTERING TECHNIQUES AND PRESENTING A STRATEGY FOR CHANGING PRODUCTION MANAGEMENT	341
Topic #4. Big Data & Data Science Using Intelligent Approaches	346
Iryna Biskub, Lyubov Krestyanpol. THE USE OF SOCIAL ENGINEERING IN DEVELOPING THE CONCEPT OF "SMART PACKAGING"	348
Vitaly Deibuk, Ivan Yuriychuk. NOISY MULTIPLE-CONTROL FREDKIN GATE IN NUCLEAR SPIN BASED QUBITS CHAIN	352
Yuliya Kozina, Natalya Volkova, Daniil Horpenko. MOBILE DECISION SUPPORT SYSTEM TO TAKE INTO ACCOUNT QUALITATIVE ESTIMATION BY THE CRITERIA	357
Bogdan Palchevskyi, Lyubov Krestyanpol. STRATEGY OF CONSTRUCTION OF INTELLECTUAL PRODUCTION SYSTEMS	362
Serhii Brodiuk, Vasyl Palchykov, Yurij Holovatch. EMBEDDING TECHNIQUE AND NETWORK ANALYSIS OF SCIENTIFIC INNOVATIONS EMERGENCE IN AN ARXIV-BASED CONCEPT NETWORK	366
Vasyl Lytvyn, Victoria Vysotska, Yevgen Burov, Viktor Hryhorovych. KNOWLEDGE NOVELTY ASSESSMENT DURING THE AUTOMATIC DEVELOPMENT OF ONTOLOGIES	372
Lubomyr Sikora, Natalya Lysa, Roman Martsyshyn, Yulia Miyushkovych, Rostyslav Tkachuk. INFORMATION PROCESSING SYSTEM FOR DETECTION IMPURITY IN TECHNICAL OIL BASED ON LASER	378
Yaroslav Sokolovskyy Mariana Levkovych Olha Mokrytska Yaroslav Kaspryshyn Nadiya Yavorska. INVESTIGATION ON THE PROCESSES OF DEFORMATION, HEAT- AND-MOISTURE TRANSFER IN MEDIA WITH THE PROPERTIES OF THE EFFECTS OF "MEMORY" AND SELF- SIMILARITY	382
Volodymyr Shymanskyi, Ostap Dumanskyi, Yurii Prusak. MATHEMATICAL MODELING OF NON-ISOTHERMAL MOISTURE TRANSFER PROCESS AND OPTIMIZATION OF GEOMETRIC DIMENSIONS OF THE CONSTRUCTION OF COMPOSITE MATERIALS WITH FRACTAL STRUCTURE	386

Solomija Ljaskovska, Yevgen Martyn, Igor Malets, Oksana Velyka. OPTIMIZATION OF PARAMETERS OF TECHNOLOGICAL PROCESSES MEANS OF THE FLEXSIM SIMULATION SIMULATION PROGRAM	391
Yevgen Martyn, Olga Smotr, Nazarii Burak, Oleksandr Prydatko, Igor Malets. INFORMATIONAL GRAPHIC TECHNOLOGIES FOR FIRE SAFETY LEVEL DETERMINATION IN SPECIAL PURPOSE BUILDINGS	398
Olga Smotr, Solomija Ljaskovska, Igor Malets, Oksana Karabyn. INCREASING THE ANIMATION STUDY MANAGEMENT SERVICES FUNCTIONING EFFICIENCY	404
Vasyl Lytvyn, Dmytro Dosyn, Victoria Vysotska, Andrii Hryhorovych. METHOD OF ONTOLOGY USE IN OODA	409
Andrii Berko, Irina Pelekh Lyubomyr Chyrun, Ivan Dyyak. INFORMATION RESOURCES ANALYSIS SYSTEM OF DYNAMIC INTEGRATION SEMI- STRUCTURED DATA IN A WEB ENVIRONMENT	414
Irina Pelekh, Andrii Berko, Vasyl Andrunyk, Lyubomyr Chyrun, Ivan Dyyak. DESIGN OF A SYSTEM FOR DYNAMIC INTEGRATION OF WEAKLY STRUCTURED DATA BASED ON MASH-UP TECHNOLOGY	420
Andrii Cheredachuk, Galyna Kriukova, Andrii Malenko, Maksym Sarana, Oleksandr Sudakov, Sergii Vodopyan, Yevhenii Volynets. ADAPTIVE ALGORITHM FOR RADAR-SYSTEM PARAMETERS TUNING BY MEANS OF MOTION ZONE ESTIMATION	426
Andrii Berko, Irina Pelekh, Liliya Chyrun, Myroslava Bublyk, Ihor Bobyk, Yurii Matseliukh, Lyubomyr Chyrun. APPLICATION OF ONTOLOGIES AND META-MODELS FOR DYNAMIC INTEGRATION OF WEAKLY STRUCTURED DATA	432
Andriy Lutskiv, Nataliya Popovych. BIG DATA-BASED APPROACH TO AUTOMATED LINGUISTIC ANALYSIS EFFECTIVENESS	438
Anatoliy Batyuk, Volodymyr Voityshyn. STREAMING PROCESS DISCOVERY METHOD FOR SEMI-STRUCTURED BUSINESS PROCESSES	444
Nataliia Manakova, Anna Vergeles. CALIBRATION OF LOW-COST IOT SENSORS IN STREAMS	449
Ruslan Skuratovskii Yevgen Osadchyy Volodymyr Osadchyy. THE TIMER COMPRESSION OF DATA AND INFORMATION	455
Anatolii Shtymak, Pavlo Mulesa, Mykola Malyar. PROCEDURE FOR DETERMINATION OF PROFESSIONAL COMPETENCE OF A HIGHER EDUCATION INSTITUTION GRADUATE	460

χv

Author's Index

Informational Graphic Technologies for Fire Safety Level Determination in Special Purpose Buildings

Yevgen Martyn
Department of Project Management,
Information Technologies and
Telecommunications
Lviv State University of Life Safety
Lviv, Ukraine
evmartyn@gmail.com

Oleksandr Prydatko
Department of Project Management,
Information Technologies and
Telecommunications
Lviv State University of Life Safety
Lviv, Ukraine
o_prydatko@ukr.net

Olga Smotr
Department of Project Management,
Information Technologies and
Telecommunications
Lviv State University of Life Safety
Lviv, Ukraine
olgasmotr@gmail.com

Igor Malets
Department of Project Management,
Information Technologies and
Telecommunications
Lviv State University of Life Safety
Lviv, Ukraine
igor.malets@gmail.com

Nazarii Burak
Department of Project Management,
Information Technologies and
Telecommunications
Lviv State University of Life Safety
Lviv, Ukraine
nazar.burak@ukr.net

Abstract — The article deals with the problem of public awareness about existing special purpose buildings such as protective buildings and shelters that can be used to protect against emergencies. The status update on the problem is considered. During research were analyzed recent scientific papers in the field of modern information technologies integration into civil protection system. The necessity of using modern informational graphic technologies for fire safety level determination in such type of shelters was substantiated. The features of actual data visualization with the involvement of mathematical transformations and methods of visual information graphing are investigated. Based on the offered methods of visualization graphics information has been developed software emulator "Fireware Emulator". It can be used for fire safety level determination in buildings of such type.

Keywords— informational graphic technologies, software emulator, shelter, civil protection, room plan.

I. INTRODUCTION

The current integration state of modern information technologies to human life environment initiate appearance of new natural threats which can be serious risks to its normal and safety life. Military conflicts and the risks to use mass destruction weapon forced us to make protective purpose buildings - safety places such as housing units and shelters where peoples could stay and live during emergency situation.

Based on the daily facts of human life process both society and its individual members, we observe a progressive tendency towards increasing potential threats to humanity. The amount of the increasing anthropogenic and natural character risks is proportional to the number of tasks to be undertaken to ensure the safety of human life. Among these problems we could highlight the problems of peoples safe staying in protective purpose buildings: housing units and shelters.

The process of necessary building choosing is based on own human's preferences, its geographic location, type of emergency situation and other additional factors. But the most important among them is security (Fig.1). First, in such protective building, user should to determine the state of fire safety, the possibility of safe evacuation from the rooms and the comfortableness level of staying. After it, on the basis of visualized data about protective building, human should to analyze the possible deterioration causes of the situation in the shelter and to identify ways to better its planning. All upgrades must be produced by taking into account the position of ensuring proper level of fire safety.

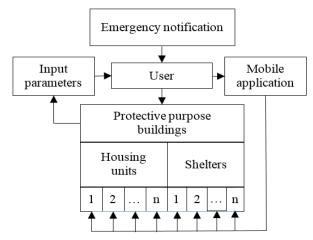


Fig. 1. Flowchart of necessary protective purpose buildings choosing process

If emergency situation will appear and it will be necessary to use protective building or air raid shelter, user should know in advance all important data, including comfortableness level and safety stay in it.

The main requirements that applies to protective buildings and shelters are regulated by the relevant state documents and the Civil Protection Code of Ukraine. These documents specify the external and internal parameters of the protective buildings. External includes geographical location and distance from neighboring homes, and internal includes

buildings configuration and planning of elements for safe staying users indoors. However, it is also important for users to have actual information about such buildings.

II. PROBLEM STATEMEN

Review of recent international research shows numbers of existing developments in the fire safety field, particularly about uses of information technologies to improve human's life safety. The whole process of modeling protective environment in buildings for different purpose, including shelters has been describing in detail by scientists. In [1] were explored some aspects and approaches for creation of useroriented mobile information technologies. This software is developing for individual use to help people in choosing suitable fire protective building where they could hide during emergency situation. According to [2], authors had analyzed fire safety requirements to information technology for implementation in selected commercial building. The main practical requirements to information technologies for fire safety providing in different types of buildings are highlighted and analyzed in [3, 4, 5].

Researches [6 - 10] refer to evaluation system of building fire emergency response capability maturity (FE-CMM) that based on the capability maturity model (CMM). Mostly they are considering to acceptable ways for emergency situations response. Authors declared that the proposed module could preliminarily realize the intelligent evaluation of building fire emergency response capability. Also, it able to improve the practice and intelligence of the fire emergency response capability evaluation, especially in smart cities. Studies [10-12] analyze the main features of developing, improvement and uses of modern information technologies in the field of civil protection, particularly during implementation of safety-oriented emergency response projects.

However, there are still little number of studies that related to software development for protective buildings safety evaluation, as well as for situation comparing capability in different buildings during best option choosing process. Today, there are also not enough information about qualitative evaluation of information technology impact to decision making process of choosing particular building type.

Current state regulatory documents determine all requirements to protective structures, buildings and shelters arrangement, particularly, from the point of safe stay in them. But, due to requirements universality and generality, shelters are objectively limited in ability of getting attention to each ones. The reason of it – lack of a real possibility to create completely safe building for a long stay. As a result, people must make choice of protective building and carry out its arrangement by themselves. This will be possible only if the following conditions will meet:

- the choice of each protective building or shelter is based both on its level of comfortableness and fire protection;
- all possible ways of getting to the protective building or shelter are analyzed depending on humans' location during an emergency;
- information technologies are used as a helping tool to make choice of protective building;

- preliminary prediction is made to determine unforeseen occasions appearance possibility during humans' stay in shelter;
- it is possible to make own additions to the contingency plan.

Therefore, according to previously outlined problems, developing of graphic information technology for fire safety evaluation of protective purpose buildings is one of the most important and urgent task in nowadays moving world.

III. SUBSTANTIATION OF DATA VISUALIZATION METHODS USE IN PROTECTIVE BUILDINGS FIRE SAFETY EVALUATION PROCESS

In general, users informational content I about protective buildings or shelters include two components: visual (presence component) and virtual (technological component) object review. Some users can get necessary information directly by observing selected object without using any information technology (IT), while others can use special software. Bases on this and according to [10], informational content I could be determine by the following equation:

$$I = u + iv = (x + iy)^3 \tag{1}$$

where u, v – components of information content, respectively, without and with the use of information technology; x – presence component parameter that indicate the level of knowledge about object without using IT; y – technological component parameter that indicate the level of knowledge about object with using IT.

Parameter y also takes into account both the level x' of knowledge about the object(building) and the use of developed application f:

$$y=x'+f (2)$$

In most cases, x' does not always equate to x, but for simplifying research, we accept that x = x'. According to this, (1) takes the following form:

$$I = u + iv = x((4x^2 + 6xf + 3f^2) + i(x^2 - 3f^2))$$
 (3)

The working range of variables x and f in information content I level determining process is in diapason between 0 and 1. Equation (3) determine information contents value I as a direct numerical dependence to the parameter x: for each level of information support f, the value of information content is equal to zero if x = 0. As a result, information content components u and v defines function of x and y. Thus, if we take these conditions into account, components values will determine like (4) and (5):

$$u = 4x^2 + 6xf + 3xf^2 (4)$$

$$v = x^3 - 3xf^2 \tag{5}$$

If user does not use software for help in choosing suitable shelter and condition (2) is fulfilled, the value of components u and v will determine (6) and (7):

$$u=4x^3 \tag{6}$$

$$v = x^3 \tag{7}$$

Component v has value change restriction (8) of x and f. In our research we use only positive values that fits condition x>3f=a and belongs to zone A (Fig. 2).

$$v = x(x^2 - 3f^2) = x(x - \sqrt{3} f)(x + \sqrt{3} f)$$
 (8)

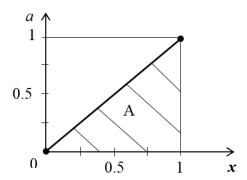


Fig. 2. Restriction zones of parameters

Now, let we determine the influence of parameters x and f to component u (4) values change. Even if x gets small values, such as x = 0.1, the values of component u increases extremely fast (Fig. 3 a). This proves the efficiency of using information technologies f.

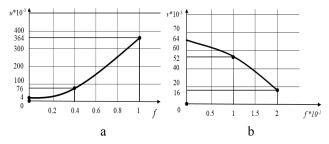


Fig. 3. Dynamics of components u (a) and v (b) values change

The information contents' component v is determined by the amount of knowledge set (x'=x) about buildings fire safety state according to which IT is used for help. The main condition that applies to v it is $x'=x>\sqrt{3}f(\text{Fig. 3 b})$.

IV. DEVELOPMENT PROCESS OF INFORMATION GRAPHIC TECHNOLOGY FOR PROTECTIVE PURPOSE BUILDINGS SAFETY LEVEL DETERMINING.

Information technologies and its use in the field of Civil Defense can solve problem of visualizing data about protective purpose buildings. Basically, proposed emulator will work with graphical parameters of the buildings, which are used during its floors plan creation. Also, there will be possibility add another data, such as temperature of the shelter environment, the presence of fire extinguishers, etc. (Fig. 4).

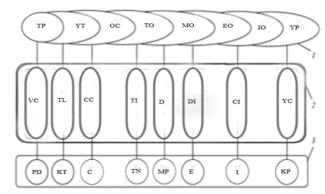


Fig. 4. Information model of data visualization process about protective purpose buildings with use of emulator

where 1 – emulator software operation block: TP - the technological process of emulator creation; YT - control units; OC - provision by programmers; TO - the level of equipment provision; MO - material resources; EO - energy resources; IO - the financial value of technology; YP software resources; 2 - functional parameters of providing data visualization processes: VC - emulator implementation environment; TL - involved information technologies to the emulator creation process; CC - the level of performers provision; TI - the level of information provision; D - the level of GPS monitoring technologies involvement of ; DI the level of easy getting to the building; CI - transport infrastructure near buildings location; YC - basic standards for program creation; 3 - visualization resources: PD - the output product of emulator; KT - programmers team; C the product of created program; TN - technical means; MP material resources; E - energy resources; I - information resources; KP - IT project team.

Information graphic technology is designed as an emulator program "Fireware Emulator". For its development were chosen Java. "Fireware Emulator" allows users to evaluate protective buildings or shelters safety level.

Java is an object oriented language which gives a clear structure to programs. There are some major advantages of this language. Java is straightforward to use, write, compile, debug, and learn than alternative programming languages. Object oriented programming is associated with concepts like class, object, inheritance, etc. which allows you to create modular programs and reusable code. Java code runs on any machine that doesn't need any special software to be installed. Those advantages are essential in developing secure, powerful device or computer system that gives you possibility for quick use of the right class and method. Software emulator "Fireware Emulator" was developed using Intellij IDEA 2019.1 Community Edition.

A flowchart of proposed software development stages was designed to facilitate the process of its programming (Fig. 5). The emulator has friendly user interface, is quite reliable and provides high speed of safety evaluate algorithm calculation.

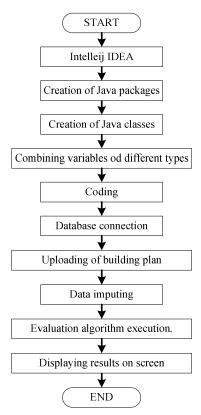


Fig. 5. The flowchart of the "Fireware Emulator" development process

Designed information graphic technology as an emulator program allows users evaluate the security level of shelters independently. The software supports different types of protective buildings and their plans. An algorithm for the process of choosing a safe building is presented in Fig. 6.



Fig. 6. The flowchart of protective building choosing process

User obtain actual information about buildings fire safety level and can check its reliability and evaluate his own protection in emergencies. This is possible by integrating buildings plan into emulator's database.

When buildings or shelters plans are importing into software database, the following parameters must be specified: inner temperature, height and width of the room, a wall material, the number of persons who may present at the same time. Lighting and air filtration settings are also available. Based on all this data, the program makes analyze and outputs the result of security level evaluation.

Software adaptation to the real conditions of the shelters and protective buildings is provided by changes of their plans. They are made based on additional perimeter measurements. Emulator "Fireware Emulator" stores visualized data of plan in its database, that makes them acceptable for changes up to different conditions.

The emulator interface for the school building is shown in Figure 7.



Fig. 7. Initial parameters values setting in software "Fireware Emulator"

Input parameters: two hundred sixty-three students and four teachers will be staying in building at the same time and each of them had passed a fire safety courses; there are four floors, three emergency exits and fifteen fire extinguishers; all-day water supply.

Developed software is open for updates. There is an opportunity to quickly add plans of buildings, functionality, providing reliability, accessibility and multiplatform. A high level of protection against unauthorized changes to the code was used.

V. USES OF DEVELOPED SOFTWARE IN FIRE SAFETY EVALUATION PROCESS

Next stage of research is analyzing correctness of the software algorithms. There were 4 practical experiments conducted using different input parameters, protective building plans and squares.

Experiment 1. Input parameters used in experiment: storage temperature - 21 °C, height - 2.45 m, width - 4.35 m, wall material - metal construction, number of persons - 5. The result of emulation (Fig. 8) demonstrates that such protective building complies to all standards and regulations and is completely safe to stay in an emergency.



Fig. 8. Experiment 1: result of "Fireware Emulator" running with imput paramemters

The program provides a large number of parameter combinations. The algorithm selects the most optimal by analysing of given data [10]. In case of inconsistency, the program produces a negative result.

Experiment 2. Were used parameters which did not complies to standards or regulatory documents. Due to input parameters this shelter is uncomfortable for staying and the result of fire safety evaluation is negative (Fig. 9).

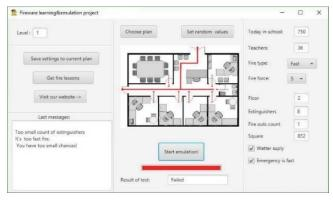


Fig. 9. Experiment 2: the result of buildings fire safety evaluation with many people inside

This is because there is no ability to avoid the danger: the building has a large square and only one spare exit, the number of people is too big, the fire ignites quickly and there are only eight fire extinguishers.

Experiment 3. A shelter with small square were analysed. Also there were a low wall height and inside temperature (8 ° C), the number of staying persons - 6. According to the normative documents, such protective building is not suitable for a comfortable staying despite positive level of fire safety evaluation. The result of the program demonstrates a similar conclusion (Fig. 10).

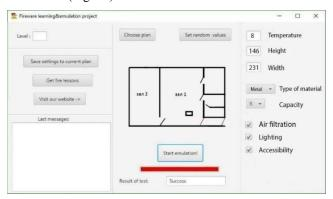


Fig. 10. Experiment 3: negative result of shelter staying comfortability

Experiment 4. In developed software "Fireware Emulator" is predicted a graphic information window for displaying problems which must be solved to increase both fire safety and comfortability levels. In Fig. 11. is presented the result of evaluation process, according to the input parameters. In information window is displayed text message with recommendations.

Analyses of input conditions and received recommendations (Fig. 11) shows that the algorithm of message output is correct. The inside temperature of 4 degrees above zero storage does not correspond to the norm, the height - 1.68 m and the width - 4.61 m. In this experiment, there is lighting, but no air filtration. All this conditions are dangerous and not comfortable for staying of 52 people in shelter.



Fig. 11. The result of evaluation process with generated recommendations

The errors and deviations of the program are minimal, and their analysis indicates correctively of algorithms calculations.

VI. CONCLUSION

Current rates of science and technology development, integration of information technologies into everyday life of society, state of ecology and influence of anthropogenic factor on the environment lead to appearance of new emergencies. The ability to make the right decisions in such circumstances is a guarantee of safety human's life. That is why it is so important for human today to have as much as possible information about around environment.

Informational graphic technology was developed as an emulator program to help people in process of protective buildings fire safety level evaluation. The emulator program "Fireware Emulator" is a product of universal purpose. It helps to determine the level of person's security staying in protective purpose buildings. Developed software is designed for personal use. Performance of the program can be enhanced by the combination of prior knowledge about object and the information component comparing. Also were made mathematical substantiation of evaluation algorithms execution correctness.

Integration of the latest information technologies in the field of civil protection will provide to society an effective tool for analyzing and using data to explore possible ways of avoiding or protecting against emergencies.

REFERENCES

 E. Martyn, S. Ljaskovska and N. Tarapata, "Emulator of analysis of bombshelters", Scientific bulletin of the Tavria agrotechnological state university, Melitopol: TSATU, Is. 9, vol.1, 2019. DOI: 10.31388/2220-8674-2019-1-62

- [2] M. Anjay and S. Anjuli, "Assessment of Exit Requirements for Fire Safety of Commercial Buildings, Kathmandu, Nepal", International Journal of Emerging Technologies and Innovative Research, vol.4, Issue 10, 2017, pp. 248-255. DOI: 10.1717/JETIR.17074
- [3] Building Department, Code of Practice for Fire Safety in Buildings, 2011, Available at: [www.bd.gov.hk/english/documents/code/fs_code2011.pdf].
- [4] OSHA, Available at: [https://www.osha.gov/OshDoc/data_General_Facts/emergency-exit-routes-factsheet.pdf].
- [5] G. Ma, S. Tan and S. Shang, "The Evaluation of Building Fire Emergency Response Capability Based on the CMM", International Journal of Environmental Research and Public Health, 16(11), 2019, 1962. DOI: 10.3390/ijerph16111962.
- [6] A. Rego, L. Garcia, S. Sendra and J. Lloret, "Software Defined Network-based control system for an efficient traffic management for emergency situations in smart cities", Future Generation Computer Systems, 88, 2018, pp. 243-253. DOI: 10.1016/j.future.2018.05.054
- [7] S. Granda and T. Ferreira, "Assessing Vulnerability and Fire Risk in Old Urban Areas: Application to the Historical Centre of Guimar√£es", Fire Technology, 55, 2019, pp. 105-127. DOI: 10.1007/s10694-018-0778-z.
- [8] N. Kwok, C. Bratiotis, M. Luu, N. Lauster, K. Kysow and S. Woody, "Examining the Role of Fire Prevention on Hoarding Response

- Teams: Vancouver Fire and Rescue Services as a Case Study", Fire Technology, 2017. DOI: 10.1007/s10694-017-0672-0.
- [9] J.C. Cheng, Y. Tan, Y. Song, Z. Mei, V.J. Gan and X. Wang, "Developing an evacuation evaluation model for offshore oil and gas platforms using BIM and agent-based model", Autom. Constr., 89, 2018,pp. 214-224. DOI: 10.1016/j.autcon.2018.02.011.
- [10] R. Ratushnyi, P. Khmel, A. Tryhuba, E. Martyn and O. Prydatko, "Substantiating the effectiveness of projects for the construction of dual systems of fire suppression", Eastern-European Journal of Enterprise Technologies, 4, 2019, pp. 46-53. DOI: 10.15587/1729-4061.2019.175275.
- [11] O. Smotr, N. Burak, Yu. Borzov and S. Ljaskovska, "Implementation of Information Technologies in the organization of Forest Fire Suppression Process", in Proceedings of the 2018 IEEE Second International Conference on Data Stream Mining & Processing (DSMP), Lviv, Ukraine, pp. 157-161, August 21-25, 2018. DOI: 10.1109/DSMP.2018.8478416
- [12] I. Malets, O. Prydatko, V. Popovych and A. Dominik, "Interactive Computer Simulators in Rescuer Training and Research of their Optimal Use Indicator", in Proceedings of the 2018 IEEE Second International Conference on Data Stream Mining & Processing (DSMP), Lviv, Ukraine, pp. 558-562, August 21-25, 2018. DOI: 10.1109/DSMP.2018.8478486